

## 120W Desktop C14 Adapter Series



#### **Features**

- Non-Vented Case
- US DoE Level VI Efficiency Compliance
- Ecodesign/ErP Lot 7 (EU) 2019/1782 Compliance
- EU CoC Ver 5 Tier 2 Compliance
- Class B EMI
- 5,000 Meter Operating Altitude

#### **Applications**

- Industrial
- Test and Measurement
- Peripherals
- Networking



# AA120U Series Specifications<sup>1</sup>

	Model	AA120U-120B-R	AA120U-120B1-R <sup>2</sup>	AA120U-240B-R	
Output	DC Output Voltage	12.0V	12.0V	24.0V	
	Max Current	9.0A (11.0A peak @10 Sec.)	10.0A (11.0A peak @10 Sec.)	5.0A (6.0A peak @10 Sec.)	
	Output Power	108.0W	120.0W	120.0W	
	Regulation	± 5%	± 5%	± 5%	
	Ripple & Noise P-P(max) <sup>3</sup>	200mV@9A	250mV@10A	380mV	
Input	AC Input Voltage Range	90 to 264VAC			
	AC Input Frequency	47 to 63Hz			
	Power Factor	>0.95 at 115VAC, >0.9 at 230VAC @rated load, EN61000-3-2 Class D			
	Input Current	1.5A (RMS) max @115VAC, 0.75A (RMS) max @230VAC			
	Inrush Current	220A max @115VAC (Cold start at ambient 25°C)			
	No Load Power Consumption	≤0.150W @115VAC ≤0.150W @230VAC	≤0.150W @115VAC ≤0.150W @230VAC	≤0.150W @115VAC ≤0.150W @230VAC	
	115VAC Average Efficiency <sup>4</sup>	≥ 88.0%	≥ 88.0%	≥ 89.0%	
	230VAC Average Efficiency <sup>4</sup>	≥ 89.0%	≥ 89.0%	≥ 89.0%	
	230VAC 10% Load Efficiency <sup>4</sup>	≥ 79.0%	≥ 79.0%	≥ 79.0%	
	Leakage Current	250uA Max			
Protection	Over-Voltage			25.2V ~32V Latch mode	
	Short Circuit	Auto re	Auto recover and no component damage		
	Over-Current	<15A, Auto recover and no component damage and no comp		<8A, Auto recover and no component damage	
	Over-Temperature	Latch mode			
Environmental	Operating Temperature <sup>5</sup>	0°C to +60°C			
	Non-Operating Temperature	-40° to +85°C			
	Operating Humidity	5 to +95% Relative Humidity			
	Dielectric Withstand (HI-POT)	Primary to Secondary: 3000VAC for 1min, 10mA Primary to PE: 1500VAC for 1min, 10mA			
	Insulation Resistance	Primary to PE: >500 AC for Millin, 10MA Primary to Secondary: >50M ohm for 500VDC Primary to PE: >50M ohm for 500VDC			
	Standards	cULus /IEC/EN62368-1			
Safety Approvals and	EMI Emissions	FCC Part 15 Class B,			
EMC	Harmonic Current Emissions	EN 55032/CISPR 32 Class B Conducted and Radiated IEC 61000-3-2			
	Voltage Fluctuations & Flicker	IEC 61000-3-3			
	Immunity	EN 55035/CISPR 35: IEC 61000-4-2 (+/- 15kV air, +/- 8kV contact), IEC 61000-4-3, IEC 61000-4-4, IEC 61000-4-5 (+/- 1kV L-L, +/- 2kV L-PE), IEC 61000-4-6, IEC 61000-4-8, IEC 61000-4-11			
	Dimensions (L x W x H)	150mm (5.90in) x 65mm (2.56in) x 35mm (1.38in)			
Mechanical	Cable Length	1000mm	1000mm	1500mm	
	DC Output Connector	4 pin Mini DIN	4 pin Mini DIN	2.5mm x 5.5mm x 10.0mm Right Angle	
	DC Wire Type	16 AWG	15 AWG	18 AWG	
	DC Plug Pin Assignment	Pins 2 & 4: V+ Pins 1 & 3: V-	Pins 2 & 4: V+ Pins 1 & 3: V-	Inner (V+) / Outer GND (V-)	
	Input Connector	IEC 60320 C14			
Notes	1. The specifications defined are at 2. Special order item. Minimum order	Iz bandwidth oscilloscope and terminated each output with a 10uF aluminum electrolytic capacitor and a			

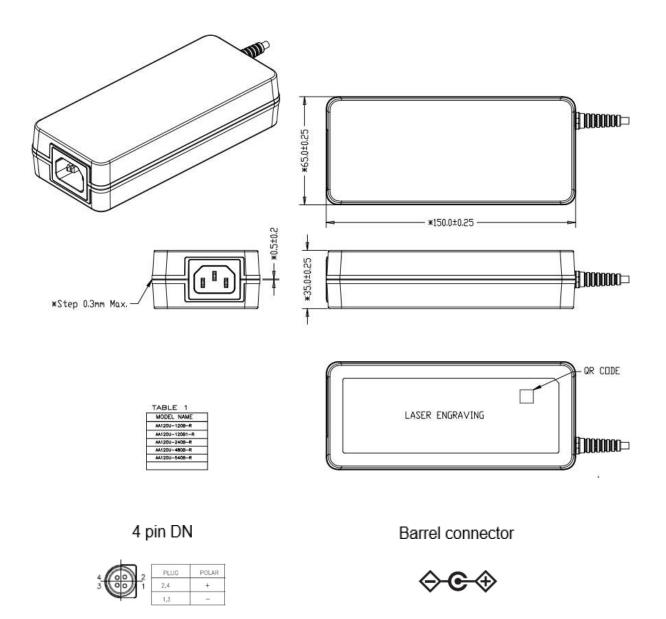


# AA120U Series Specifications<sup>1</sup>

	Model	AA120U-480B-R	AA120U-540B-R		
Output	DC Output Voltage	48.0V	54.0V		
	Max Current	2.5A (3.0A peak @10 Sec.)	2.22A (2.66A peak @10 Sec.)		
	Output Power	120.0W	120.0W		
	Regulation	± 5%	± 5%		
	Ripple & Noise P-P(max) <sup>3</sup>	480mV	500mV		
	AC Input Voltage Range	90 to 264VAC			
Input	AC Input Frequency	47 to 63Hz			
	Power Factor	>0.95 at 115VAC, >0.9 at 230VAC @rated load, EN61000-3-2 Class			
	Input Current	1.5A (RMS) max @115VAC, 0.75A (RMS) max @230VAC			
	Inrush Current	220A max @115VAC (Cold start at ambient 25°C)			
	No Load Power Consumption	≤0.150W @115VAC ≤0.150W @230VAC	≤0.150W @115VAC ≤0.150W @230VAC		
	115VAC Average Efficiency <sup>4</sup>	≥ 89.0%	≥ 89.0%		
	230VAC Average Efficiency <sup>4</sup>	≥ 89.0%	≥ 89.0%		
	230VAC 10% Load Efficiency <sup>4</sup>	≥ 79.0%	≥ 79.0%		
	Leakage Current		IA Max		
	Over-Voltage	60V Max Latch mode	60V Max Latch mode		
Drotootion	Short Circuit	Auto recover and no component damage			
Protection	Over-Current	<4A, Auto recover and no component damage	<3.5A, Auto recover and no component damage		
	Over-Temperature	Latch mode			
Environmental	Operating Temperature <sup>5</sup>	0°C to +60°C			
	Non-Operating Temperature	-40° to +85°C			
	Operating Humidity	5 to +95% Relative Humidity			
	Dielectric Withstand (HI-POT)		3000VAC for 1min, 10mA		
	Insulation Resistance	Primary to PE: 1500VAC for 1min, 10mA Primary to Secondary: >50M ohm for 500VDC Primary to PE: >50M ohm for 500VDC			
	Standards	cULus /IEC/EN62368-1			
Safety Approvals and	EMI Emissions	FCC Part 15 Class B,			
EMC	Harmonic Current Emissions	EN 55032/CISPR 32 Class B Conducted and Radiated IEC 61000-3-2			
	Voltage Fluctuations & Flicker	IEC 61000-3-3			
	Immunity	EN 55035/CISPR 35: IEC 61000-4-2 (+/- 15kV air, +/- 8kV contact), IEC 61000-4-3, IEC 61000-4-4, IEC 61000-4-5 (+/- 1kV L-L, +/- 2kV L-PE), IEC 61000-4-6, IEC 61000-4-8, IEC 61000-4-11			
Mechanical	Dimensions (L x W x H)	150mm (5.90in) x 65mm (2.56in) x 35mm (1.38in)			
	Cable Length	1500mm	1500mm		
	DC Output Connector	2.5mm x 5.5mm x 10.0mm Right Angle	2.5mm x 5.5mm x 10.0mm Right Angle		
	DC Wire Type	18 AWG	18 AWG		
	DC Plug Pin Assignment	Inner (V+) / Outer GND (V-)	Inner (V+) / Outer GND (V-)		
	Input Connector	IEC 60320 C14			
Notes	<ol><li>Special order item. Minimum order</li></ol>	ndwidth oscilloscope and terminated each output with a 10uF aluminum electrolytic capacitor and a			

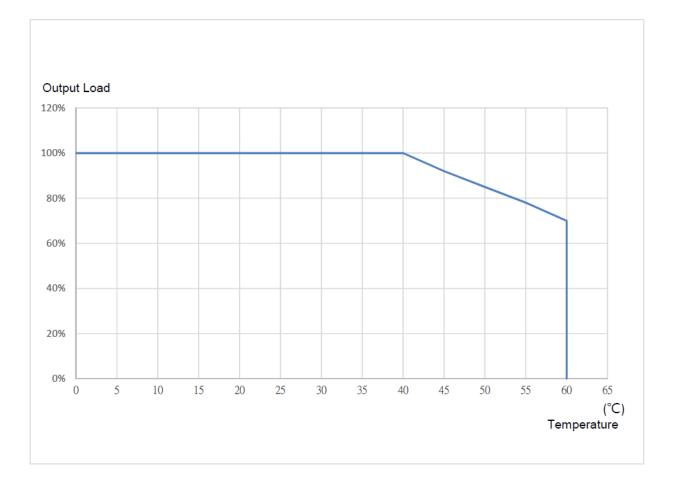


#### AA120U Outline Drawing





## AA120U Series Derating Curve





#### Supplier's Declaration of Conformity 47 CFR § 2.1077 Compliance Information

Phihong USA Corporation 47800 Fremont Boulevard Fremont, CA 94538 Telephone: (510) 445-0100 www.phihong.com

> MODELS AA120U-120B-R AA120U-120B1-R AA120U-240B-R AA120U-480B-R AA120U-540B-R

The devices in this product series comply with part 15 of the FCC Rules. Operation is subject to the following two conditions: (1) This device may not cause harmful interference, and (2) this device must accept any interference received, including interference that may cause undesired operation.

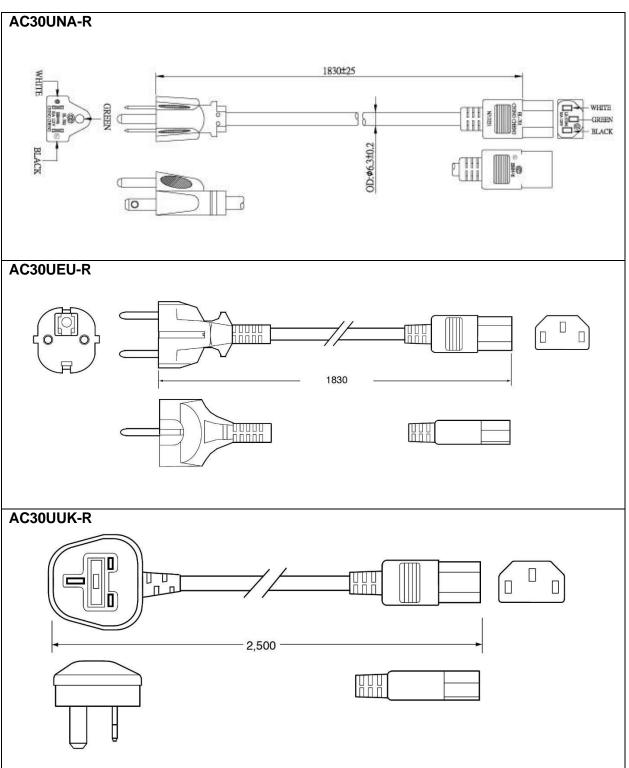


## Line Cord - Sold Separately

Model		AC30UNA-R	AC30UEU-R	AC30UUK-R
	Plug Type	North America NEMA 5-15P	Continental Europe CEE 7VIII	United Kingdom BS 1363
	Connector	IEC320 C13	IEC320 C13	IEC320 C13
	Wire Size	18 AWG	0.75mm	1.0mm
Specifications	Temperature	60ºC	60°C	70 °C
	Amperage Rating	10A	6A	10A
	Voltage Rating	125V	250V	250V
	Cable Length	1830mm	1830mm	2500mm
Safety Approvals		CSA; UL	CEBEC; DEMKO; DVE; FIMKO; GOST; IMQ; KEMA; NEMKO; NF; OVE; SEMKO	BSI; Safety Mark
Photos			201	<b>F</b>
		C. A Marine	Con a statement	The second second



## Line Cords - Outline Drawing



Phihong is not responsible for any error and reserves the right to make changes without notice. Please visit our website at www.phihong.com for the most up-to-date specifications and contact information. Revised 9/18/2024